

Constituted under the Gujarat Professional Medical Educational Institutions (Regulation of Admission and Fixation of Fees) Act, 2007, Gujarat Act No. 3 of 2008



Government of Gujarat

PROCEDURE FOR ONLINE REGISTRATION

- 1. PIN can be purchased online from the website: www.medadmgujarat.org by paying Rs. 2000/- (non-refundable).
- All the candidates hereby informed that all the activities of admission described here can
 be performed within stipulated time limit as declared by Admission Committee for
 Professional Postgraduate Medical Educational Courses (ACPPGMEC) and refer the
 admission schedule declared by ACPPGMEC from time to time on
 www.medadmgujarat.org.
- 3. The candidates, who havequalified NEET-PG of current academic year and eligible as per admission rules of Gujarat State have to visit the website www.medadmgujarat.org from anywhere on the internet for Online Form Registration.



ADMISSION COMMITTEE FOR PROFESSIONAL MEDICAL EDUCATIONAL COURSES (ACPMEC)



HOME NOTIFICATION KNOW YOUR COLLEGE **CONTACT US** Welcome to ACPUGMEC & ACPPGMEC! Post Graduate Admission Medical , Dental , CPS Diploma Message from Honorable Health Minister Shri Rushikesh Patel Homeopathy, Ayurvedic zadi Ka It gives me immense pleasure to share with you that Department of Health & Family Welfare in Co-ordinati Amrit Mahotsav Chairman (Commissioner of Health, MS & ME), ACPUGMEC, **Undergraduate Admission** Gandhinagar are publishing information booklet for undergraduate students. Admission is an important stage in Medical, Dental, Ayurvedic & development of professional career of student. There are many Homeopathy s regarding availability seats, fees status and admission process. This information olde; provides all necessary information related to admission process in G sarati 15% AIO Seats of RAMS & RHMS language. The admission Committee is committed to maintain transparency in whole admission process. I ensure that new version of information booklet is more Self-Financed Colleges, Gujarat informative, user friendly and adds convenience to the user. It provides valuable state information of all aspects of admission process like, list of institutes, availability of seats, fees status and other details of institutes, admitted list, closure of previous years and current year, information on bond etc. I congratulate admission committee for their **PNAMEC Admission** efforts of publishing information booklet in short period of time. Information booklet will act as a ready reference guide about admission process for students and parents. (નર્સિંગ ફિઝીયોથેરાપી અને અન્ય કોર્સ) I convey my best wishes to admission committee for launching of the information booklet and successful completion of the admission process. News / Events BPT,BSc Nursing,GNM,ANM, B.Ortho., B.Optometry, B.Nat., BOT The Government of Gujarat, in the Legislative Assembly has passed an act, Act No.3 of 2008 called "Guiarat Professional Educational Medical Colleges or Institutions (Regulation of Admission and Fixation of Fees) Act, 2007" to make special provision for regulation of admission in the Professional Medical educational courses in the State and fixation of fees in such colleges or



Constituted under the Gujarat Professional Medical Educational Institutions (Regulation of Admission and Fixation of Fees) Act, 2007, Gujarat Act No. 3 of 2008



Government of Gujarat

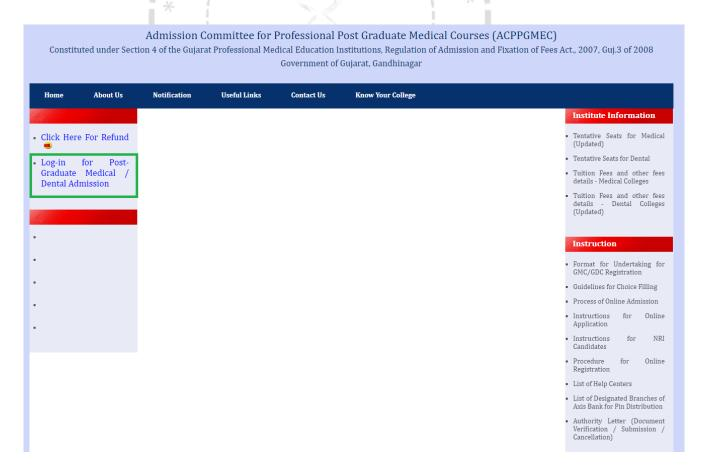


ADMISSION COMMITTEE FOR PROFESSIONAL MEDICAL EDUCATIONAL COURSES (ACPMEC)





4. For online form registration candidate has to click "Medical, Dental, CPS diploma" under "Post Graduate Admission" New window will appear on the computer screen.





Constituted under the Gujarat Professional Medical Educational Institutions (Regulation of Admission and Fixation of Fees) Act, 2007, Gujarat Act No. 3 of 2008



Government of Gujarat

5. Click "Log-in for Post-Graduate Medical Admission" button. New window will appear on the computer screen.



Admission Committee for Professional Post Graduate Medical Educational Courses (ACPPGMEC)

Constituted under the Gujarat Professional Medical Educational Institutions (Regulation of Admission and Fixation of Fees) Act., 2007, Gujarat.3 of 2008



Government of Gujarat

Online Services	Post Graduate Courses (Online Counseling)	News / Events
Purchase PIN	The Government of Gujarat, in the Legislative Assembly has passed an act, Act No.3 of 2008 called "Gujarat Professional Educational Medical Colleges or	
☆ Candidate Registration/Login	Institutions (Regulation of Admission and Fixation of Fees) Act, 2007" to make special provision for regulation of admission in the Professional Medical	
(→ Help Center List	educational courses in the State and fixation of fees in such colleges or institutions and for matter connected therewith. As per the powers conferred to State Government, in Section 20(1) of the said Act, the Government of	
♪ Login (Help Center / CCR / BANK)	Gujarat, by way of a notification had constituted "Admission Committee for Professional Post Graduate Medical Educational Courses (ACPPGMEC)" to regulate the admission of candidates to the Professional MD/MS/Diploma & MDS degree courses. The mission assigned to this Committee is to carry out the counseling process in a fair and transparent manner. The admission process is conducted by this Committee strictly on the basis of merit of the candidate.	
	Visit Admission Committee Website for detail information	

6. Click on "Purchase PIN" to purchase online PIN. New window will appear on the computer screen. Read the instructions carefully before purchasing PIN online from website.



Admission Committee for Professional Post Graduate Medical Educational Courses (ACPPGMEC)

Constituted under the Gujarat Professional Medical Educational Institutions (Regulation of Admission and Fixation of Fees) Act., 2007, Gujarat.3 of 2008



Admission and Fixation of Fees) Act., 2007, Gujarat.3 of 2008
Government of Gujarat

HOME CONTACT US

પૈમેન્ટ કરતા પૈકલા ધ્યાન માં રાખવાની બાબત.

ા તમને પીન નીચે આપેલ મોબાઇલ પર SMS દ્વારા મોકલવામાં આવશે. જો તમારો મોબાઇલ DND માં રેજીસ્ટર હશે તો તમને SMS મળશે નહિ.

જયાર તમે ચે (PAY) બહ્ન પર કલીક કરશો ત્યારે કમીટી દવારા એક SMS મોકલવા માં આવશે. જે તમારો પૈમેન્ટ માટે ની REFRENCE NO હશે.
જો આ મેસેજ તમને મોબાઇલ પર મળશે તો અને તો જ આગળ પૈમેન્ટ કરવા ની PROCESS કરવી.

Purchase ePIN

NEET 2020 Roll No.:

E-Mail Address:

Mobile No.: (MAKE SURE YOUR MOBILE NO IS NOT REGISTER FOR DND)

Amount:
2000

Captcha Image

6448

Refresh

7. Click on "Candidate Registration/Login" to start registration process. New window will

Disclaimer: © All Rights Reserved by Admission Committee



Constituted under the Gujarat Professional Medical Educational Institutions (Regulation of Admission and Fixation of Fees) Act, 2007, Gujarat Act No. 3 of 2008



Government of Gujarat

appear on the computer screen.



Admission Committee for Professional Post Graduate Medical Educational Courses (ACPPGMEC)

Constituted under the Gujarat Professional Medical Educational Institutions (Regulation of Admission and Fixation of Fees) Act., 2007, Gujarat.3 of 2008

Government of Gujarat



New	Candidate Registration	Registered Users Login Here	
Simple	Steps to apply online	Afte	r Registration
	Purchase Pin Online / Designated Bank Branches	User ID:	e.g (00001)
Step 1	Fill the Registration Form	Password:	
Step 2	Take Appointment For Document Verification	1 4334014.	
Step 3	Confirm Registration & Take Print Out Of Registration Slip	14 digit PIN:	
Step 4	Verify Documents At Help Center	Captcha Image	1899 Refresh
Click h	nere for New Registration	Login	Forgot Password ?

8. To register as a new candidate, click the "Click here for New Registration" button. By doing so, New Registration window will be displayed on the computer screen.



Admission Committee for Professional Post Graduate Medical Educational Courses (ACPPGMEC)





First Step for registration

Serial number of PIN / USER ID:
e.g (00001)

14 digit PIN:

E-Mail Address:

Mobile No.:

Captcha Image

1242

Refresh

9. Enter 'Serial number of PIN', '14-digit PIN', 'E-mail Address', 'Mobile No.', 'Roll No. (NEET

You are accessing this website through the IP Address: 43.241.194.21



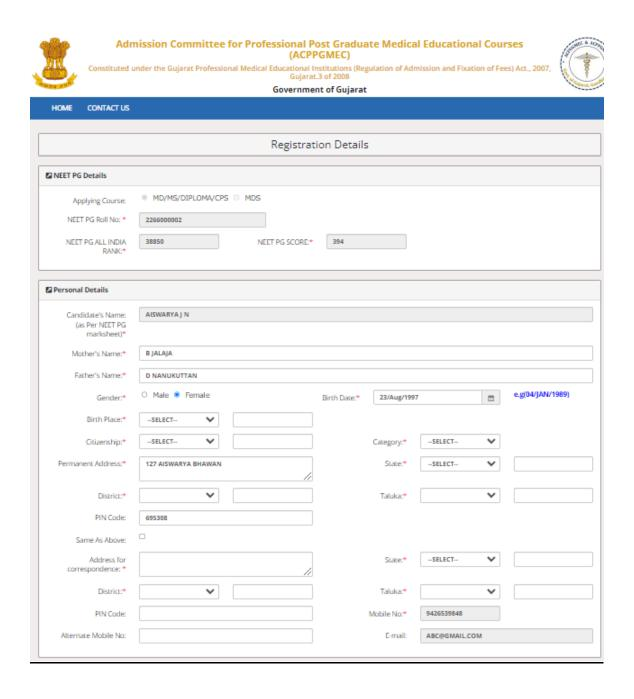
Constituted under the Gujarat Professional Medical Educational Institutions (Regulation of Admission and Fixation of Fees) Act, 2007, Gujarat Act No. 3 of 2008



Government of Gujarat

Roll No.') and 'Captcha Image' in the appropriate box. Verify the details entered and if every detail entered is correct, click "SUBMIT" button. Then, the "Online Registration Form" window will be displayed on the computer screen.

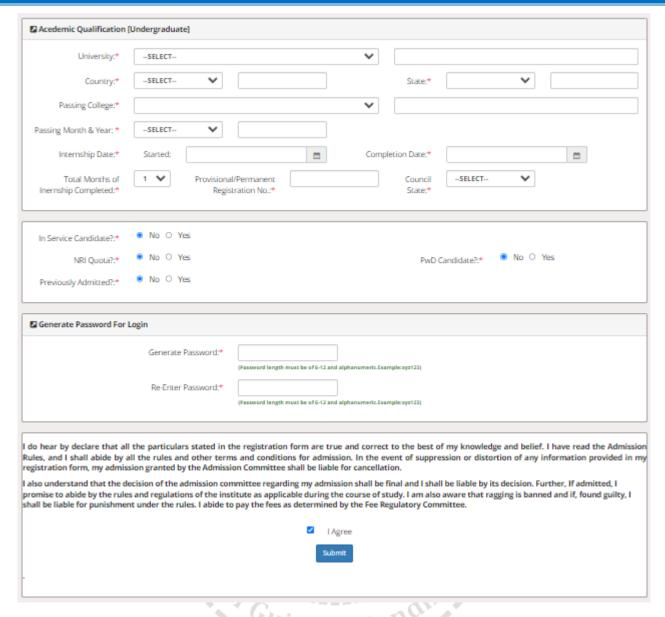
10. The candidate has to fill up personal details in the format as displayed in "Online Registration Form". Candidate's 'Serial number of PIN' will appear as LOGIN/USER ID. After that, the candidate has to enter a password by using at least 6 (six) and maximum 12 (twelve) alphanumeric characters. Re-enter the same password at the space marked as "Confirm Password". For future login the candidate has to use the same Login ID, PIN and password only. So, candidate has to remember the password for subsequent login.





Constituted under the Gujarat Professional Medical Educational Institutions (Regulation of Admission and Fixation of Fees) Act, 2007, Gujarat Act No. 3 of 2008





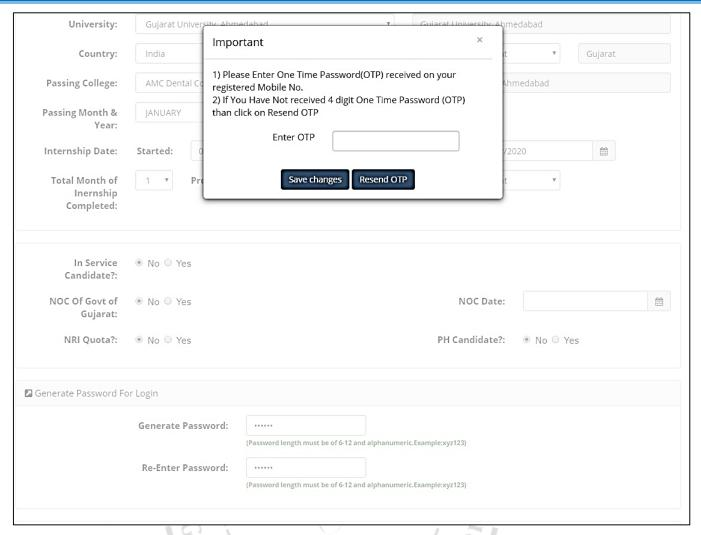
- 11. Please do not share your password and purchased PIN with anyone. You are advised to store your ID, Password and PIN number at multiple places (other than your mobile). If you have lost your PIN, you must have to visit at CCR, GMERS Medical College, Gandhinagar for regenerate your PIN by paying Rs. 500. Save the PIN till admission process & refund process gets over.
- 12. Verify the entries made and if every detail found correct then choose "I Agree" option at the bottom of the form, if the declaration is acceptable. If the candidate selects "I Agree" option, he will be allowed to click the "SUBMIT" button. In case any mandatory information not filled then registration will not be completed. In such case the incomplete fields will be highlighted by '*' with red color or message will be displayed. Provide the incomplete information and click "SUBMIT" button. OTP will be generated and will be sent to your Registered Mobile.



Constituted under the Gujarat Professional Medical Educational Institutions (Regulation of Admission and Fixation of Fees) Act, 2007, Gujarat Act No. 3 of 2008



Government of Gujarat



13. Click on "Save Changes". New window will appear on the computer screen. "Save Changes".

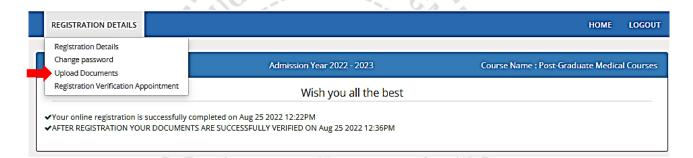


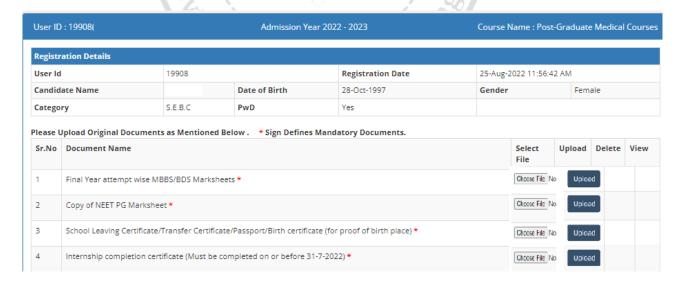


Constituted under the Gujarat Professional Medical Educational Institutions (Regulation of Admission and Fixation of Fees) Act, 2007, Gujarat Act No. 3 of 2008



- 14. By doing so, "Registration Details" will be generated. If any corrections are required, then click "EDIT/CONFIRM APPLICATION" button. The "Online Registration Form" will appear with already filled details which can be edited by the candidate. After editing, the candidate has to verify the details entered and if every detail found correct, click "Confirm Registration Details" button. No changes to registration details will be allowed after this. Now if any change required will be done at help center before verification.
- 15. Now After registration candidate have to upload documents as per registration details as shown in below screenshots according to category. Upload documents (readable photos) which are .PDF, .JPG, .JPEG or .PNG format only by clicking on "Choose file" > select photo you what to upload > click on "Upload" button > Your document will be uploaded. You can delete photo if you want to change the photo>click on "Delete" button and again do the same procedure to upload correct photo. Choose and upload all documents one by one as given in "Sr. No."







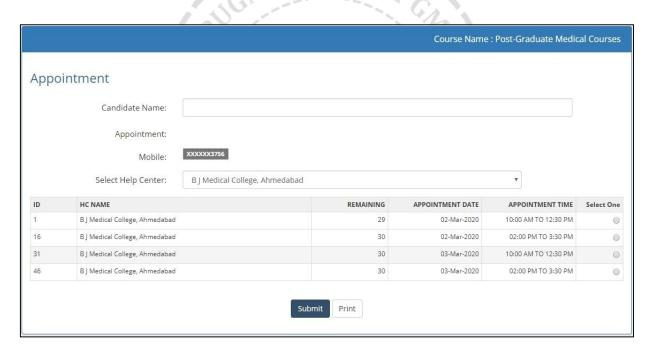
Constituted under the Gujarat Professional Medical Educational Institutions (Regulation of Admission and Fixation of Fees) Act, 2007, Gujarat Act No. 3 of 2008



Government of Gujarat



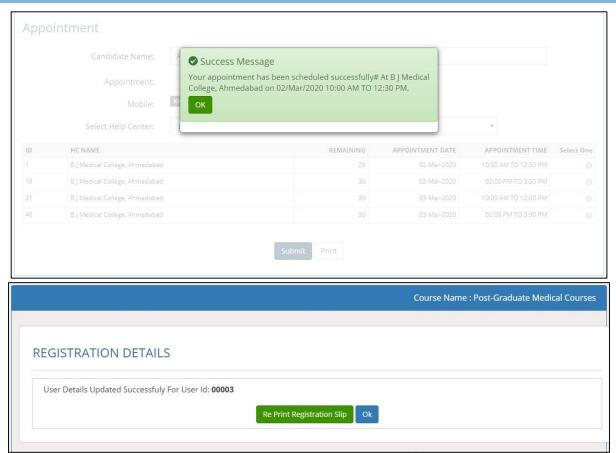
16. Candidate has to take **prior appointment** for the Document Verification and Submission of photocopies of Documents at Help Center. Candidate can select the Date and Help Center for Document Verification at the time of printing the Registration Slip. The candidate then has to submit "**Registration Details**" and all relevant original documents & self-attested photo-copies at appointed Help Center, compulsorily.





Constituted under the Gujarat Professional Medical Educational Institutions (Regulation of Admission and Fixation of Fees) Act, 2007, Gujarat Act No. 3 of 2008





- 17. The candidate will be able to take print of the **Registration Details** after clicking "**Re-Print Registration Slip**". OR The candidate will be able to take print of the **Registration Details** after clicking "**Registration Details**" under "**REGISTRATION DETAILS**" button. The candidate can click the "**Print Your Details**" button for printing "**Registration Details**" page.
- 18. For the confirmation of registration at Help Center, all candidates have to take print of the "Registration Details" (two copies). Self-attested copies of all relevant documents (as per the list mentioned at the bottom of the Registration Details) should be attached with the Registration Details. Both candidate as well as parent/guardian of the candidate has to compulsorily sign the Registration Details at the space provided. In case of candidates of SC/SEBC/ST/EWS/PwD category, the candidates have to submit 02 copies of caste certificate, non-creamy layer certificate and school leaving certificate / transfer certificate of each.
- 19. The officer at the Help Center will verify the Registration Details and self-attested photocopies of relevant documents with originals. The officer will retain Registration Slip and set of self-attested documents and issue the Registration Slip with signature and seal to the Candidate. It is mandatory for all candidates to verify all Original Documents at Help Center and obtain Registration Slip, without which candidate shall not be eligible for further admission process.



Constituted under the Gujarat Professional Medical Educational Institutions (Regulation of Admission and Fixation of Fees) Act, 2007, Gujarat Act No. 3 of 2008

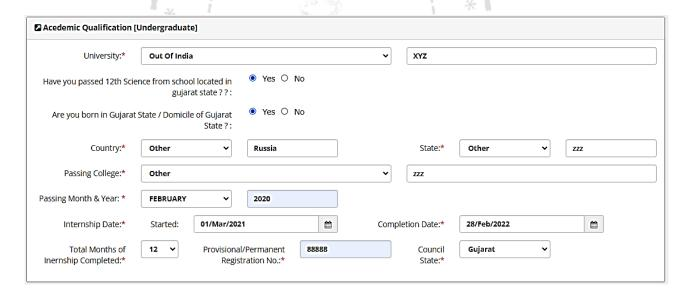


Government of Gujarat

20. FOR CANDIDATES WHO HAVE PASSED MBBS / BDS OUTSIDE GUJARAT BUT WITHIN INDIA, BORN IN GUJARAT / DOMICILE OF GUJARAT AND PASSED 12TH SCIENCE FROM SCHOOL LOCATED WITHIN GUJARAT:

University:	Outside Gujarat Within I	ndia	•	Outside Guj	arat Within India	
Have you passed 12th Science from school located in gujarat state ??:						
Are you born in Gujarat State / Domicile of Gujarat State?:						
Country:	India 🗸	India		State:	Karnataka	∨ Karnataka
Passing College:	Other		~	AAAA		
Passing Month & Year:	FEBRUARY 🗸	2016				
Internship Date:	Started: 01/Aug/20	16	Comple	etion Date:	31/Jul/2017	
Total Month of Inernship Completed:		l/Permanent g121212 stration No.:		Council State:	Gujarat	•

21. FOR CANDIDATES WHO HAVE PASSED MBBS / BDS OUTSIDE INDIA, BORN IN GUJARAT / DOMICILE OF GUJARAT AND PASSED 12^{TH} SCIENCE FROM SCHOOL LOCATED WITHIN GUJARAT:



Foreign Medical Graduates (FMG) have to upload scanned copy of NBE screening exam marksheet during document upload and have to verify the original document at help center.

22. **FOR IN-SERVICE CANDIDATE:** As per the GR no: MCG/1004/650/J, Sachivalaya, Gandhinagar dated 10/01/2022, 10% of Total Postgraduate seats in subjects of MD/MS (1) Pediatrics, (2) TB & Chest, (3) Obstetrics & Gynecology, (4) Preventive & Community Medicine, (5) Orthopedics. (6) general surgery, (7) General Medicine, (8) Anesthesiology,



Constituted under the Gujarat Professional Medical Educational Institutions (Regulation of Admission and Fixation of Fees) Act, 2007, Gujarat Act No. 3 of 2008



Government of Gujarat

- (9) Radiology, (10) Pathology in Government Medical Colleges & GMERS Medical Colleges Govt. quota seats AND CPS Course in Government Hospitals of Govt. quota seats.
- 23. **FOR NRI CATEGORY CANDIDATE:** The candidate applying for NRI Quota, document verification and submission will be done only at Office of ACPUGMEC, GMERS Medical College, Gandhinagar. The instructions for NRI candidates are available in details on the website: **www.medadmgujarat.org.**
- 24. **FOR PwD (PERSONS WITH DISABILITY) CANDIDATE:** All candidates, who are applying for PwD quota, have to appear for examination for disability to Medical Board of ACPUGMEC. Only Disability Certificate issued from a Medical Board of ACPUGMEC will be considered. No other PwD certificate, issued by any other Authorities/Hospital will be entertained.

25. CANDIDATE ACCOUNT DETAILS:

For performing different activities in one's account different options are given

Home	To come back to Home Page	
Logout To Exit from your login account		
Registration Details	To View Registration Detail	
Edit Registration Details	To Edit Registration Detail	
Print Registration Slip To Print Registration Slip		
Change Password	hange Password Candidate can reset the password for the security purpose	
History	Candidate can view his previous login details and activities performed at any time.	

26. List of Help Centers of ACPPGMEC:

Sr. No.	Name of Help Center	Address
1	B J Medical College, Ahmedabad	B.J. Medical College, New Civil Hospital, Asarwa, Ahmedabad-380016, Gujarat, India
2	Govt. Medical College, Baroda	S.S.G. Hospital Campus, Anandpura, Vadodara, Gujarat 390001
3	Govt. Medical College, Bhavnagar	C/O Government College of Nursing, Sir T Hospital Campus, Jail Road, Bhavangar-364001
4	Govt. Medical College, Surat	Government Medical College, Opp. Income Tax Department Office, Majura Gate, Surat, Gujarat 395001
5	M. P. Shah Govt. Medical College, Jamnagar	Nehru Road, Guru Gobind Singh Hospital Campus, Indradeep Society, Jamnagar, Gujarat 361008
6	P. D. U. Medical College, Rajkot	Civil Hospital Campus, Rajkot, Gujarat 360001



Constituted under the Gujarat Professional Medical Educational Institutions (Regulation of Admission and Fixation of Fees) Act, 2007, Gujarat Act No. 3 of 2008



7	GMERS Medical College, Sola,	Near Gujarat High Court, S.G. Highway,
8	Ahmedabad CMERS Medical Callage Candhinegan	Ahmedabad, Gujarat Civil Hospital Campus, Sector – 12, Gandhinagar –
0	GMERS Medical College, Gandhinagar	382016
9	GMERS Medical College, Patan	Patan-Unjha Highway, Dharpur, Patan – 384265
10	GCS Medical College, Hospital & Research Centre, Ahmedabad	Opp. DRM Office, Naroda Road, Ahmedabad 380025
11	AMC MET Medical College, Ahmedabad	Sheth L.G. Hospital Campus, Maninagar, Ahmedabad-380008
12	Surat Municipal Institute of Medical Education and Research, Surat	Opp. Bombay Market, Umarwada, Surat-395010
13	Pramukh Swami Medical College, Karamsad	Gokal Nagar, Karamsad, Anand, Gujarat 388325
14	C.U. Shah Medical College, Surendranagar	Dudhrej Road, Surendranagar-363001
15	Gujarat Adani Institute of Medical Sciences, Bhuj	G. K. General Hospital Campus Bhuj – 370001, Kuchchh
16	Smt. NHL Municipal Medical College, Ahmedabad	V.S. general Hospital, Ellis Bridge, Ahmedabad, Gujarat 380006
17	Parul Institute of Medical Sciences & Research, Post. Limda, Dist. Vadodara	P.O. Limda, Ta. Waghodia, Dist. Vadodara. Pin- 391760

