

Constituted under the Gujarat Professional Medical Educational Institutions (Regulation of Admission and Fixation of Fees) Act, 2007, Gujarat Act No. 3 of 2008



Government of Gujarat

PROCEDURE FOR ONLINE REGISTRATION

- 1. PIN can be purchased online from the website: www.medadmgujarat.org by paying Rs. 3000/- (Non-refundable) + Rs.25,000/- (Refundable Security Deposit) = Total Rs.28,000/-.
- 2. All the candidates hereby informed that all the activities of admission described here can be performed within stipulated time limit as declared by Admission Committee for Professional Postgraduate Medical Educational Courses (ACPPGMEC) and refer the admission schedule declared by ACPPGMEC from time to time on www.medadmgujarat.org.
- 3. The candidates, who havequalified NEET-PG of current academic year and eligible as per admission rules of Gujarat State have to visit the website www.medadmgujarat.org from anywhere on the internet for Online Form Registration.



ADMISSION COMMITTEE FOR PROFESSIONAL MEDICAL EDUCATIONAL COURSES (ACPMEC)







Constituted under the Gujarat Professional Medical Educational Institutions (Regulation of Admission and Fixation of Fees) Act, 2007, Gujarat Act No. 3 of 2008



Government of Gujarat

4. For online form registration candidate has to click "Medical, Dental, CPS diploma" under "Post Graduate Admission" New window will appear on the computer screen.



5. Click "Log-in for Post-Graduate Medical Admission" button. New window will appear on the computer screen.



Admission Committee for Professional Post Graduate Medical Educational Courses (ACPPGMEC)

Constituted under the Gujarat Professional Medical Educational Institutions (Regulation of Admission and Fixation of Fees) Act., 2007, Gujarat.3 of 2008



Government of Gujarat

CONTACT US Welcome To Post Grad Post Graduate Courses (Online Counseling) Online Services News / Events The Government of Gujarat, in the Legislative Assembly has passed an act, Act Purchase PIN No.3 of 2008 called "Gujarat Professional Educational Medical Colleges or Institutions (Regulation of Admission and Fixation of Fees) Act, 2007" to make Candidate Registration/Login special provision for regulation of admission in the Professional Medical educational courses in the State and fixation of fees in such colleges or Help Center List institutions and for matter connected therewith. As per the powers conferred to State Government, in Section 20(1) of the said Act, the Government of C Login (Help Center / CCR / Gujarat, by way of a notification had constituted "Admission Committee for Professional Post Graduate Medical Educational Courses (ACPPGMEC)" to regulate the admission of candidates to the Professional MD/MS/Diploma & MDS degree courses. The mission assigned to this Committee is to carry out the counseling process in a fair and transparent manner. The admission process is conducted by this Committee strictly on the basis of merit of the Disclaimer: © All Rights Reserved by Admission Committee

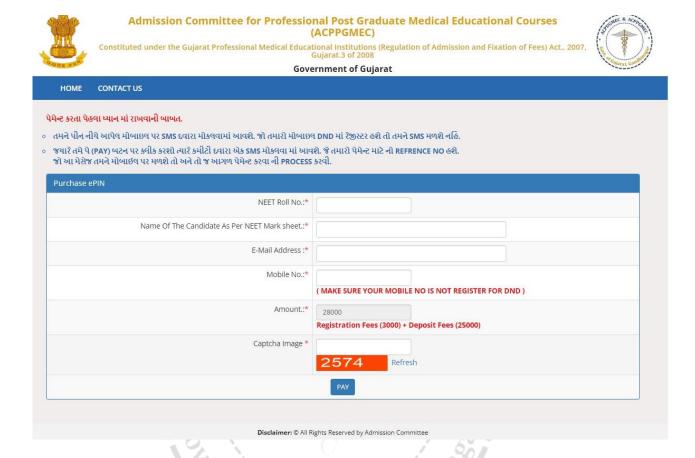


Constituted under the Gujarat Professional Medical Educational Institutions (Regulation of Admission and Fixation of Fees) Act, 2007, Gujarat Act No. 3 of 2008



Government of Gujarat

6. Click on "**Purchase PIN**" to purchase online PIN. New window will appear on the computer screen. Read the instructions carefully before purchasing PIN online from website. PIN can be purchased by Paying Rs. 3000/- (Non-Refundable) + Rs.25,000/- (Refundable Security Deposit) = Total Rs.28,000/-.



7. Click on "Candidate Registration/Login" to start registration process. New window will appear on the computer screen.



Admission Committee for Professional Post Graduate Medical Educational Courses (ACPPGMEC)

Constituted under the Gujarat Professional Medical Educational Institutions (Regulation of Admission and Fixation of Fees) Act., 2007, Gujarat.3 of 2008



Step 1 Fill the Registration Form Password: Step 2 Take Appointment For Document Verification Step 3 Confirm Registration & Take Print Out Of Registration Slip 14 digit PIN:	New (Candidate Registration	Registered Users Login Here	
Step 1 Fill the Registration Form Step 2 Take Appointment For Document Verification Step 3 Confirm Registration & Take Print Out Of Registration Slip Step 4 Verify Documents At Help Center Click here for New Registration Password: 14 digit PIN: Captcha Image	Simple	Steps to apply online	Afte	r Registration
Step 2 Take Appointment For Document Verification Step 3 Confirm Registration & Take Print Out Of Registration Slip Step 4 Verify Documents At Help Center Click here for New Registration Password: 14 digit PIN: Captcha Image		Purchase Pin Online / Designated Bank Branches	User ID:	e.g (00001)
Step 2 Take Appointment For Document Verification Step 3 Confirm Registration & Take Print Out Of Registration Slip Step 4 Verify Documents At Help Center Click here for New Registration 14 digit PIN: Captcha Image Tike Print Out Of Registration Captcha Image	Step 1	Fill the Registration Form	Password	
Step 4 Verify Documents At Help Center Captcha Image Click here for New Registration	Step 2	Take Appointment For Document Verification	r assword.	
Click here for New Registration	Step 3	Confirm Registration & Take Print Out Of Registration Slip	14 digit PIN:	
Click here for New Registration	Step 4	Verify Documents At Help Center	Captcha Image	1800 Refresh
	Click	nere for New Registration	Login	Forgot Password ?



Constituted under the Gujarat Professional Medical Educational Institutions (Regulation of Admission and Fixation of Fees) Act, 2007, Gujarat Act No. 3 of 2008



Government of Gujarat

8. To register as a new candidate, click the "Click here for New Registration" button. By doing so, New Registration window will be displayed on the computer screen.



Admission Committee for Professional Post Graduate Medical Educational Courses (ACPPGMEC)

Constituted under the Gujarat Professional Medical Educational Institutions (Regulation of Admission and Fixation of Fees) Act., 2007, Gujarat.3 of 2008



HOME CONTACT US					
First Step for registration					
Serial number of PIN / USER ID :					
	e.g (00001)				
14 digit PIN :					
E-Mail Address :					
Mobile No.:					
Roll No.:					
Captcha Image					
	1242 Refresh				
Submit					
You are accessing this website thro	ough the IP Address: 43.241.194.21				
You are accessing this website through the IP Address: 43.241.194.21					

- 9. Enter 'Serial number of PIN', '14-digit PIN', 'E-mail Address', 'Mobile No.', 'Roll No. (NEET Roll No.') and 'Captcha Image' in the appropriate box. Verify the details entered and if every detail entered is correct, click "SUBMIT" button. Then, the "Online Registration Form" window will be displayed on the computer screen.
- 10. The candidate has to fill up personal details in the format as displayed in "Online Registration Form". Candidate's 'Serial number of PIN' will appear as LOGIN/USER ID. After that, the candidate has to enter a password by using at least 6 (six) and maximum 12 (twelve) alphanumeric characters. Re-enter the same password at the space marked as "Confirm Password". For future login the candidate has to use the same Login ID, PIN and password only. So, candidate has to remember the password for subsequent login.



Constituted under the Gujarat Professional Medical Educational Institutions (Regulation of Admission and Fixation of Fees) Act, 2007, Gujarat Act No. 3 of 2008



Government of Gujarat



Admission Committee for Professional Post Graduate Medical Educational Courses (ACPPGMEC)

Constituted under the Gujarat Professional Medical Educational Institutions (Regulation of Admission and Fixation of Fees) Act., 2007, Gujarat.3 of 2008

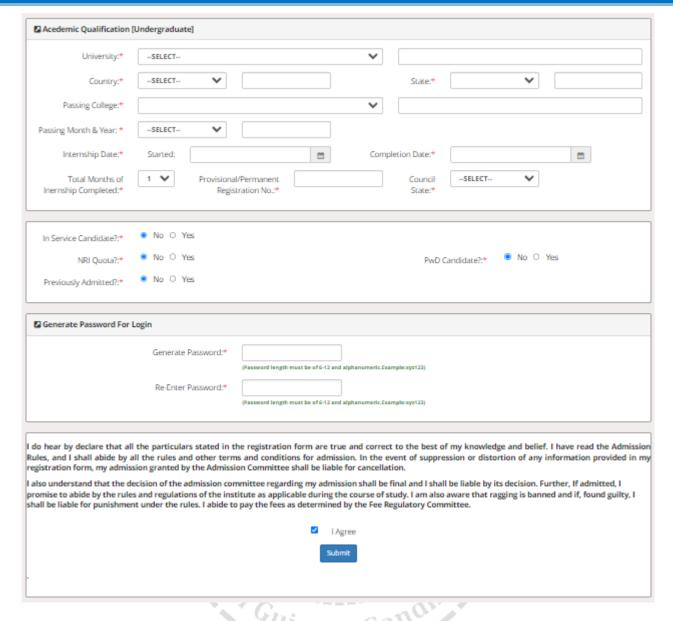


Government of Gujarat CONTACT US HOME Registration Details ■ NEET PG Details MD/MS/DIPLOMA/CPS 0 MDS Applying Course: NEET PG Roll No: * 2266000002 NEET PG ALL INDIA NEET PG SCORE:* RANK: Personal Details Candidate's Name: AISWARYA J N (as Per NEET PG marksheet)* Mother's Name:* Father's Name:* D NANUKUTTAN e.g(04/JAN/1989) O Male 8 Female 23/Aug/1997 m Gender:* Birth Date:* Birth Place:* --SELECT---SELECT-Citizenship:* Category:1 Permanent Address:* 127 AISWARYA BHAWAN State: -SELECT-v District:* Taluka: PIN Code: Same As Above: -SELECT-Address for State⁴ correspondence: * District:* Taluka: 9426539848 PIN Code: Mobile No:* Alternate Mobile No: E-mail: ABC@GMAIL.COM



Constituted under the Gujarat Professional Medical Educational Institutions (Regulation of Admission and Fixation of Fees) Act, 2007, Gujarat Act No. 3 of 2008





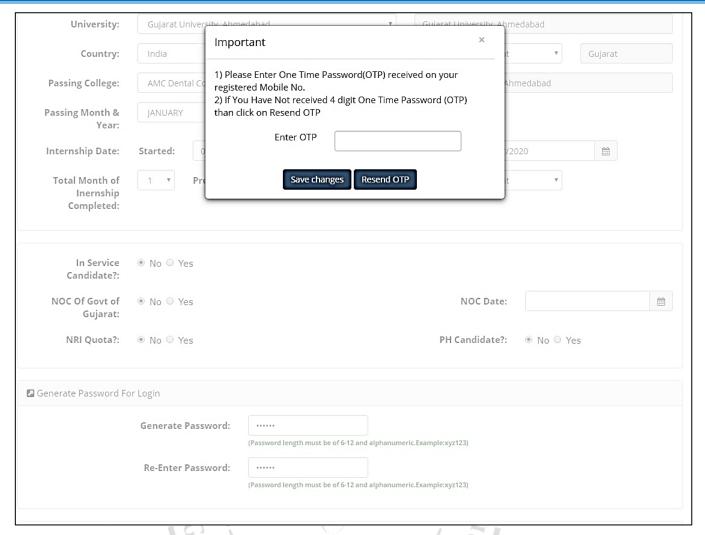
- 11. Please do not share your password and purchased PIN with anyone. You are advised to store your ID, Password and PIN number at multiple places (other than your mobile). If you have lost your PIN, you must have to visit at CCR, GMERS Medical College, Gandhinagar for regenerate your PIN by paying Rs. 500. Save the PIN till admission process & refund process gets over.
- 12. Verify the entries made and if every detail found correct then choose "I Agree" option at the bottom of the form, if the declaration is acceptable. If the candidate selects "I Agree" option, he will be allowed to click the "SUBMIT" button. In case any mandatory information not filled then registration will not be completed. In such case the incomplete fields will be highlighted by '*' with red color or message will be displayed. Provide the incomplete information and click "SUBMIT" button. OTP will be generated and will be sent to your Registered Mobile.



Constituted under the Gujarat Professional Medical Educational Institutions (Regulation of Admission and Fixation of Fees) Act, 2007, Gujarat Act No. 3 of 2008



Government of Gujarat



13. Click on "Save Changes". New window will appear on the computer screen. "Save Changes".

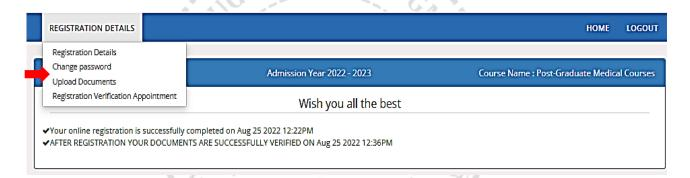




Constituted under the Gujarat Professional Medical Educational Institutions (Regulation of Admission and Fixation of Fees) Act, 2007, Gujarat Act No. 3 of 2008



- 14. By doing so, "Registration Details" will be generated. If any corrections are required, then click "EDIT/CONFIRM APPLICATION" button. The "Online Registration Form" will appear with already filled details which can be edited by the candidate if needed. After editing, the candidate has to verify the details entered and if every detail found correct, then go for "Upload Documents". And after uploading the required documents, click "Confirm Registration Details" button. No changes to registration details will be allowed after this. Now if any change required will be done at help center before verification. Candidates are instructed to upload all the required documents before confirming the application.
- 15. Now After registration candidate have to upload documents as per registration details as shown in below screenshots according to category. Upload documents (readable photos) which are .PDF, .JPG, .JPEG or .PNG format only by clicking on "Choose file" > select photo you what to upload > click on "Upload" button > Your document will be uploaded. You can delete photo if you want to change the photo>click on "Delete" button and again do the same procedure to upload correct photo. Choose and upload all documents one by one as given in "Sr. No."



User ID	Jser ID : 19908(Admission Year 2022 - 2023 Course						Name : Post-Graduate Medical Courses			
Registr	ation Details									
User Id 19908		19908	908 Registration Date		25-Aug	-2022 11:56:4	12 AM			
Candidate Name				Date of Birth	28-Oct-1997	Gende	•	Fem	emale	
Category S.E.B.C PwD Yes										
1	Final Year attempt wise MBBS/BDS Marksheets * Choose File No Upload						View			
2	Copy of NEET PG Marksheet * Upload Upload									
3	School Leaving Certificate/Transfer Certificate/Passport/Birth certificate (for proof of birth place) * Upload Upload									
4	Internship completion certificate (Must be completed on or before 31-7-2022) * Upload Upload									



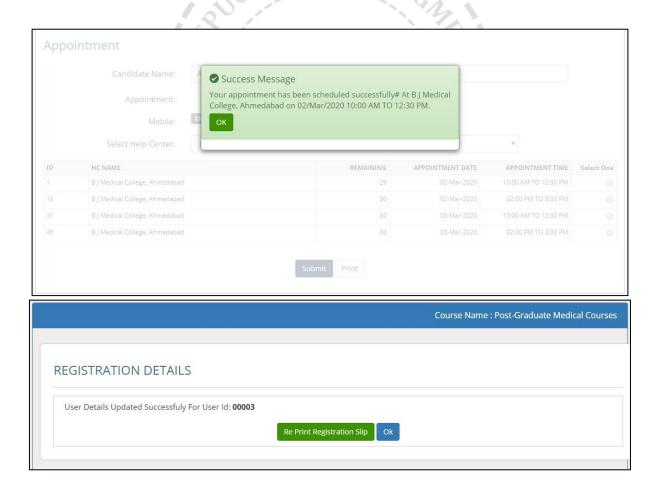
Constituted under the Gujarat Professional Medical Educational Institutions (Regulation of Admission and Fixation of Fees) Act, 2007, Gujarat Act No. 3 of 2008



Government of Gujarat



16. The candidate then has to submit "**Registration Details**" and all relevant original documents & self-attested photo-copies at appointed Help Center, compulsorily.



17. The candidate will be able to take print of the **Registration Details** after clicking "**Re-Print Registration Slip**". OR The candidate will be able to take print of the **Registration Details** after clicking "**Registration Details**" under "**REGISTRATION DETAILS**" button. The



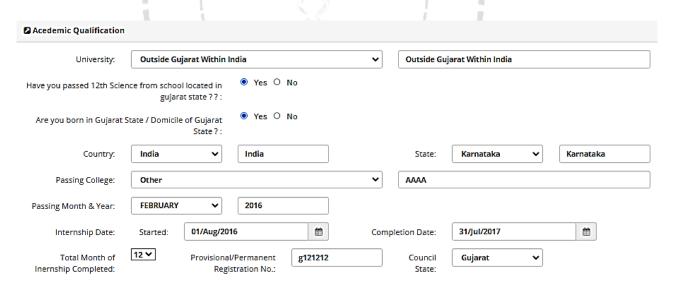
Constituted under the Gujarat Professional Medical Educational Institutions (Regulation of Admission and Fixation of Fees) Act, 2007, Gujarat Act No. 3 of 2008



Government of Gujarat

candidate can click the "**Print Your Details**" button for printing "**Registration Details**" page.

- 18. For the confirmation of registration at Help Center, all candidates have to take print of the "Registration Details" (two copies). Self-attested copies of all relevant documents (as per the list mentioned at the bottom of the Registration Details) should be attached with the Registration Details. Both candidate as well as parent/guardian of the candidate has to compulsorily sign the Registration Details at the space provided. In case of candidates of SC/SEBC/ST/EWS/PwD category, the candidates have to submit 02 copies of caste certificate, non-creamy layer certificate and school leaving certificate / transfer certificate of each.
- 19. The officer at the Help Center will verify the Registration Details and self-attested photocopies of relevant documents with originals. The officer will retain Registration Slip and set of self-attested documents and issue the Registration Slip with signature and seal to the Candidate. It is mandatory for all candidates to verify all Original Documents at Help Center and obtain Registration Slip, without which candidate shall not be eligible for further admission process.
- 20. FOR CANDIDATES WHO HAVE PASSED MBBS / BDS OUTSIDE GUJARAT BUT WITHIN INDIA, BORN IN GUJARAT / DOMICILE OF GUJARAT AND PASSED 12TH SCIENCE FROM SCHOOL LOCATED WITHIN GUJARAT:



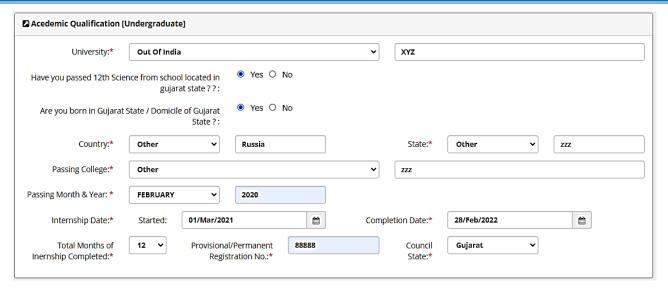
21. FOR CANDIDATES WHO HAVE PASSED MBBS / BDS OUTSIDE INDIA, BORN IN GUJARAT / DOMICILE OF GUJARAT AND PASSED 12^{TH} SCIENCE FROM SCHOOL LOCATED WITHIN GUJARAT:



Constituted under the Gujarat Professional Medical Educational Institutions (Regulation of Admission and Fixation of Fees) Act, 2007, Gujarat Act No. 3 of 2008



Government of Gujarat



Foreign Medical Graduates (FMG) have to upload scanned copy of NBE screening exam marksheet during document upload and have to verify the original document at help center.

- 22. **FOR IN-SERVICE CANDIDATE:** As per the GR no: MCG/1004/650/J, Sachivalaya, Gandhinagar dated 10/01/2022, Ten percent (10%) of Government quota seats in Postgraduate subjects of MD/MS courses in Government Medical Colleges, CPS/DNB courses in Government District Hospitals and DNB courses in GMERS Medical Colleges in (1) Pediatrics, (2) TB & Chest, (3) Obstetrics & Gynecology, (4) Preventive & Community Medicine, (5) Orthopedics, (6) General Surgery, (7) General Medicine, (8) Anesthesiology, (9) Radiology, (10) Pathology subjects, shall be reserved in each category for In-service doctors of Gujarat State.".
- 23. **FOR NRI CATEGORY CANDIDATE:** The candidate applying for NRI Quota, document verification and submission will be done only at Office of ACPUGMEC, GMERS Medical College, Gandhinagar. The instructions for NRI candidates are available in details on the website: **www.medadmgujarat.org**.
- 24. **FOR PwD (PERSONS WITH DISABILITY) CANDIDATE:** All candidates, who are applying for PwD quota, have to appear for examination for disability to Medical Board of ACPUGMEC. Only Disability Certificate issued from a Medical Board of ACPUGMEC will be considered. No other PwD certificate, issued by any other Authorities/Hospital will be entertained.

25. CANDIDATE ACCOUNT DETAILS:

For performing different activities in one's account different options are given

Home	To come back to Home Page	
Logout	To Exit from your login account	
Registration Details	To View Registration Detail	
Edit Registration Details	To Edit Registration Detail	



Constituted under the Gujarat Professional Medical Educational Institutions (Regulation of Admission and Fixation of Fees) Act, 2007, Gujarat Act No. 3 of 2008



Government of Gujarat

Print Registration Slip	To Print Registration Slip
Change Password	Candidate can reset the password for the security purpose
History	Candidate can view his previous login details and activities
	performed at any time.

26. List of Help Centers of ACPPGMEC:

Sr. No.	Name of Help Center	Address
1	B J Medical College, Ahmedabad	B.J. Medical College, New Civil Hospital, Asarwa, Ahmedabad-380016, Gujarat, India
2	Govt. Medical College, Baroda	S.S.G. Hospital Campus, Anandpura, Vadodara, Gujarat 390001
3	Govt. Medical College, Bhavnagar	C/O Government College of Nursing, Sir T Hospital Campus, Jail Road, Bhavangar-364001
4	Govt. Medical College, Surat	Government Medical College, Opp. Income Tax Department Office, Majura Gate, Surat, Gujarat 395001
5	M. P. Shah Govt. Medical College, Jamnagar	Nehru Road, Guru Gobind Singh Hospital Campus, Indradeep Society, Jamnagar, Gujarat 361008
6	P. D. U. Medical College, Rajkot	Civil Hospital Campus, Rajkot, Gujarat 360001
7	GMERS Medical College, Sola, Ahmedabad	Near Gujarat High Court, S.G. Highway, Ahmedabad, Gujarat
8	GMERS Medical College, Gandhinagar	Civil Hospital Campus, Sector – 12, Gandhinagar – 382016
9	GMERS Medical College, Patan	Patan-Unjha Highway, Dharpur, Patan – 384265
10	GCS Medical College, Hospital & Research Centre, Ahmedabad	Opp. DRM Office, Naroda Road, Ahmedabad 380025
11	AMC MET Medical College, Ahmedabad	Sheth L.G. Hospital Campus, Maninagar, Ahmedabad-380008
12	Surat Municipal Institute of Medical Education and Research, Surat	Opp. Bombay Market, Umarwada, Surat-395010
13	Pramukh Swami Medical College, Karamsad	Gokal Nagar, Karamsad, Anand, Gujarat 388325
14	C.U. Shah Medical College, Surendranagar	Dudhrej Road, Surendranagar-363001
15	Gujarat Adani Institute of Medical Sciences, Bhuj	G. K. General Hospital Campus Bhuj – 370001, Kuchchh
16	Smt. NHL Municipal Medical College, Ahmedabad	V.S. general Hospital, Ellis Bridge, Ahmedabad, Gujarat 380006
17	Parul Institute of Medical Sciences & Research, Post. Limda, Dist. Vadodara	P.O. Limda, Ta. Waghodia, Dist. Vadodara. Pin- 391760